INTRODUCTION TO FRACTAL GEOMETRY

DISSERTATION SUBMITTED IN PARTIAL FULFILLMENT OF THE REQUIREMENTS FOR THE AWARD OF BACHELOR'S DEGREE IN MATHEMATICS

Jointly

ALEENA MUHAMMED ALI ANTONY SALWIN JOB M S AYSHA NASRIN (Reg. No. 210021031509) (Reg. No. 210021031525) (Reg. No, 210021031530)

UNDER THE SUPERVISION OF

Dr. LAKSHMI C



DEPARTMENT OF MATHEMATICS

BHARATA MATA COLLEGE

THRIKKAKARA, KOCHI-21

MARCH 2024

Affliated to Mahatma Gandhi University, Kottayam

DECLARATION

We hereby declare that this project entitled 'INTRODUCTION TO FRACTAL GEOMETRY' is a bonafide record of work done by us under the guidence of Dr. Lakshmi C, Assistant Professor and Head, Department of Mathematics, Bharata Mata College, Thrikkakara and the work has not previously been formed the basis for the award of any academic qualification fellowship or other similar title of any other university or board.

> ALEENA MUHAMMED ALI ANTONY SALWIN JOB M S AYSHA NASRIN

Place: Thrikkakara

Date:

CERTIFICATE

This is to certify that the report of the project entitled "INTRODUCTION TO FRACTALS" carried out and submitted jointly by Miss ALEENA MUHAMMED ALI, Mr. ANTONY SALWIN JOB M S and Miss AYSHA NASRIN in partial fulfillment of the requirements for the award of the B.Sc. Degree in Mathematics is a bonafide record of the studies undertaken by them under my supervision at the Department of Mathematics, Bharata Mata College, Thrikkakara during the academic year 2023-2024. This dissertation has not been submitted for any other degree elsewhere.

Dr. LAKSHMI C

(Supervisor & Head of the Department)

Place: Thrikkakara

Date:

ACKNOWLEDGEMENT

We would like to express our sincere thanks to Dr. Lakshmi C, our supervisor and Head of the Department of Mathematics, Bharata Mata College, Thrikkakara, whose instruction and inspiring guidance helped us to complete this work. We are also obliged to all teachers of the Department of Mathematics, Bharata Mata College for their encouragement and co-operation for completing this work.

ALEENA MUHAMMED ALI ANTONY SALWIN JOB M S AYSHA NASRIN

Place: Thrikkakara

Date:

CONTENTS

INTRODUCTION

CHAPTER 1: FRACTALS

CHAPTER 2: FRACTAL GEOMETRY

CHAPTER 3: FRACTALS IN NATURE

CHAPTER 4: APPLICATIONS OF FRACTALS

CONCLUSION

REFERENCE

INTRODUCTION

"Clouds are not spheres, mountains are not cones, coastlines are not circles, and bark is not smooth, nor does lightning travel in a straight line."

-Benoit Mandelbrot

Over the past ten or so years, fractal geometry has grown significantly and developed relationships with many other branches of mathematics, such as harmonic analysis, operator algebra, partial differential equations, probability theory, number theory, and dynamical systems.

Its motivations and applications include physics, biology, geology, economics, and even some artistic disciplines like music and painting. It is thus inherently a cross-disciplinary subject. The majority of natural physical systems and numerous human artifacts defy the regular geometric shapes of traditional geometry, which was developed from Euclid. There are practically infinite ways to measure, describe, and forecast these natural events using fractal geometry.

Gorgeous fractal graphics captivate a lot of people. Fractal geometry extends beyond the common understanding of mathematics as a corpus of convoluted, uninteresting formulas by fusing art and mathematics to show that equations are more than just sets of numbers. Fractals are best known mathematical representations of many natural formations, including mountains, coastlines, and sections of living things, which makes them even more fascinating.

CHAPTER 1: FRACTALS

1.1 WHAT IS A FRACTAL

A fractal is a roughly divided geometric shape that resembles a whole but is broken up into smaller pieces. Derived from the Latin word fractus, which means broken, the term refers to a broad class of geometrical objects, or sets, that possess some or all of the following characteristics:

i. The set is well-structured, including information on arbitrary scales.

ii. Using classical Euclidean geometry, the set cannot adequately characterize the global and local irregularities.

iii. The set exhibits self-similarity in some way; this self-similarity may be statistical or approximative.

iv. The set's Hausdorff dimension is always larger than its Topological dimension.

v. The set can be defined recursively, which is its most basic definition.

Mandelbrot initially defined a fractal as having property (iv), although it has been demonstrated that this feature does not apply to all sets that qualify as fractals. It has been demonstrated that at least one fractal does not exhibit any of the aforementioned qualities. There have been several attempts, but none of them have been successful in providing a definition of fractals that is solely mathematical. Therefore, when discussing fractals, we will refer to the aforementioned qualities rather loosely. To better grasp the geometrical objects we are discussing, perhaps a few examples are necessary.

1.2 EXAMPLE FOR FRACTALS

1.2.1 CANTOR SET

By repeatedly removing the open middle third from a group of line segments, the Cantor ternary set is produced. Select a certain area, let's say between points 0 and 1. Assume $F_0 = [0,1]$. First, we eliminate the open middle third segment $(\frac{1}{3}, \frac{2}{3})$ of [0,1].

Define F_1 then as $F_1 = [0, \frac{1}{3}] \cup [\frac{2}{3}, 1].$

After that, in order to create the set F_2 , we take out the open middle third from each of the two closed intervals in F_1 .

 $F_2 = [0, \frac{1}{9}] \cup [\frac{2}{9}, \frac{3}{9}] \cup [\frac{6}{9}, \frac{7}{9}] \cup [\frac{8}{9}, 1]$

F₂ can be observed as the union of $2^2 = 4$ closed intervals, with length $1/3^2$ and forms of $[k/3^2, (k+1)/3^2]$.

The open middle thirds of each set are then eliminated to obtain F₃.

 F_3 then represents the union of $2^3 = 8$ closed intervals with a length of $1/3^3$.

In doing so, we eventually arrive at a series of closed sets F_n such that

• $F_1 \supset F_2 \supset F_3 \supset ...$

• F_n is the union of 2^n intervals of length $1/3^n$, each of the form $[k/3^n, (k+1)/3^n]$.

• By taking off the open middle third of each interval in F_n , F_{n+1} is derived from F_n

The Cantor set is defined as $F = \bigcap_{n \in N} F_n$. All of the points in the interval [0,1] that are not eliminated at any stage of this endless procedure are included in the Cantor set.

5				1					
1/3									
1/9	-								
1/27		—	-		-	_		-	—
^{1/81}	-								
							•		

1.2.2 THE SIERPIŃSKI TRIANGLE

Waclaw Sierpiński introduced the Sierpiński triangle as a fractal in 1915. It is a self-similar structure that manifests at various magnifications, or levels of iterations. Among all the fractal shapes, it is one of the most basic.

Construction

First, the midpoints of the line segments of the largest triangle in the Sierpiński triangle are found in order to start a pattern. Once these midpoints are connected, smaller triangles are produced. The smaller triangles are then created by repeating this pattern, which essentially has an endless number of variations.



First five iterations of Sierpiński triangles

As an illustration, we can show that the fractal dimensions are not an integer by looking at this fractal. As we can see from the image of the first phase in creating the Sierpiński Triangle, the area of the entire fractal (the black triangles) grows by a factor of three when the linear dimension of the basis triangle is doubled. We can get a dimension for the Sierpiński Triangle by using the earlier pattern.

$$D = \frac{\log 3}{\log 2} = 1.585$$

This calculation's outcome validates the non-integer fractal dimension.

The formula $N = 3^k$ can be used to determine the number of triangles in the Sierpiński triangle.

where k denotes the number of iterations and N represents the number of triangles.

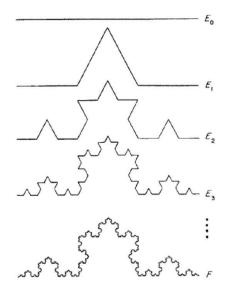
1.2.3 VON KOCH CURVE

One of the first fractals to be identified is the Koch snowflake, also known as the Koch Curve. Koch's curve, created in 1904, is an example of a non-differentiable curve, defined as a continuous curve without tangents at any points.

Construction

Let's start with a straight line. It should be divided into three equal pieces, with the middle section being replaced by the two sides of an equilateral triangle with the same length as the part being removed. Repeat this process, splitting each of the four resulting segments into three equal pieces and substituting two sides of an equilateral triangle for each of the middle segments. Proceed with this construction.

The limiting curve that results from repeatedly using this technique is known as the Koch curve.



The Koch curve or Koch snowflake

Properties of Koch curve

The Von Koch Curve clearly indicates that fractals are self-similar. From visible to minor, the same pattern occurs at every point along the curve in a different scale. The iteration process ought to continue endlessly.

At the nth iteration of the construction, the length of the intermediate curve is $(4/3)^n$, where n=0 represents the initial straight line segment. As a result, the Koch curve has an unlimited

length.

Furthermore, since there is a copy of the Koch curve between any two points, the length of the curve between any two points on the curve is likewise infinite.





Koch snowflake


Koch Anti-snowflake

1.2.4 MANDELBROT SET


In the area of fractal geometry in particular, the Mandelbrot set is an intriguing object in mathematics. It's an iterative, basic set of complex numbers defined by complex numbers. An outline of its construction is provided below:

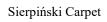
- (i) Let's start with the complex number c. If the outcome of applying a particular formula to this number repeatedly stays bounded, meaning it does not go towards infinity, then the number is said to be part of the Mandelbrot set.
- (ii) The formula that is applied is $z_{n+1} = z_n^2 + c$, where $z_0 = 0$.
- (iii) For each point on the complex plane, repeat this formula. A point is said to be a component of the Mandelbrot set if the magnitude of z_n stays limited, or doesn't go above a specific threshold, while *n* goes towards infinity.
- (iv) After an iteration, points that diverge to infinity are regarded as being outside the set.


The Mandelbrot set is a fractal with an incredibly complex border that shows self-similarity at many scales. This is what makes the set so fascinating. No matter how much you zoom in, the set's border is covered in detailed patterns that, depending on how closely you look, frequently resemble spirals, tendrils, and other geometric forms.



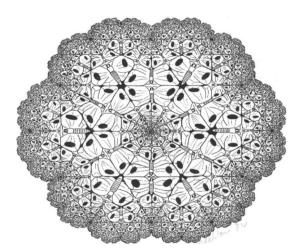
Some more examples:



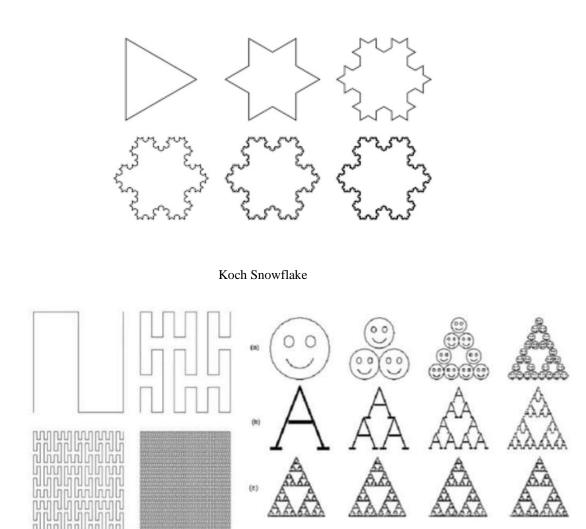




Pentagonal Carpet



Escheresque Fractal



Some more examples for fractals

1.3 FRACTAL DIMENSION

1.3.1 DIMENSIONS

The smallest number of coordinates required to specify every point within a mathematical space is known as its dimension. There are numerous formal definitions of dimensions; a dimension is considered fractal if it permits non-integer values, such as fractions.

Regular Dimension :					
<u>D=1</u>	Moonified by D-2				
	Magnified by R=2				
	 Get N=2 copies				
	$N=2^{1}=R^{1}$				
<u>2D(D=2)</u>					
	Magnified by R=2				
	Get N= 4 copies				
	$N=2^2=R^2$				
	Magnified by R=3				
	Get N=9 copies				
	$N=3^2=R^2$				

General rule for dimension:

- A figure has D dimensions.
- The length would be magnified by R, giving R^D copies. i.e., N=R^D, where N is the no. of identical copies and R is the magnifying factor.

1.3.2 TOPOLOGICAL DIMENSION

A topological space's "dimensionality" in a topological sense is measured by its topological dimension. This technique helps to express the intuitive idea of the number of independent directions required to identify a place in space.

The definition of the topological dimension, or dim(X), in a topological space X is as follows:

- 1. If X is empty, its dimension is defined as negative infinity.
- 2. If X is a point, then its dimension is zero.
- Dimension of X is n if there exists a sequence of open sets U₀ ⊂ U₁ ⊂ … ⊂ Un such that each U_i is homeomorphic to R_i (the *i*-dimensional Euclidean space) and X=Uⁿ_{i=0} U_i.

Stated otherwise, the topological dimension is the greatest number of coordinates required to identify a point in the space. It expresses the degree to which sets that resemble Euclidean spaces of different dimensions can cover the space, indicating how "spread out" or "complicated" it is.

For example:

A line segment has topological dimension 1 in the dimensional plane R^2 . A plane has topological dimension 2 in three-dimensional space R^3 . The topological dimension of Euclidean space R n is equal to n.

In topology, the notion of topological dimension is essential for categorizing and comprehending the structure of various kinds of spaces.

1.3.2 HAUSDROFF DIMENSION

To be more precise, the Hausdroff dimension is an additional dimensional number that is connected to a set and represents the distances between each member of the set. A metric space is a set of such values. Unlike the more intuitive concept of dimension, which is only valid for values in the non-negative integer range and is not connected to general metric spaces, the dimension is derived from the extended real numbers, or R.

1.3.3 FRACTAL DIMENSION

The mathematical statement for calculating the fractal dimension of a set or pattern often involves concepts from geometry and calculus. One common approach is using box-counting, where the fractal dimension D is calculated as:

$$D = \lim_{\varepsilon \to 0} \frac{\log(N(\epsilon))}{\log(\frac{1}{\epsilon})}$$

Where $N(\epsilon)$ represents the number of boxes of size ϵ to cover the fractal pattern. As $\epsilon \to 0$, ratio of the logarithm of $N(\epsilon)$ to the logarithm of $1/\epsilon$ converges to fractal dimension D.

Dimension for the plane =2

Dimension for the cube =3

When it comes to fractals like these, an object's Hausdroff dimension might be non-integer, whereas it is zero for a single point, one for a line segment, two for a square, and three for a cube.

Dividing some sets into four sections. partitioning a few sets into four sections. The part's ratios are identical to the whole:

- 1. 1/4 for line segment
- 2. 1/2 for square
- 3. 1/9 for middle third Cantor set
- 4. 1/3 for von Koch curve

These dimensions indicate how they reflect scaling properties and self-similarity.

Dimension for Cantor set $D = \frac{\log 2}{\log 3} = 0.631$

Dimension for the Koch curve $D = \frac{log4}{log3} = 1.26$

Dimension for Sierpiński triangle $D = \frac{\log 3}{\log 2} = 1.585$

1.3.4 BOX COUNTING DIMENSION

In practical application, the box-counting dimension is one of the most widely used. This is mostly due to its simplicity in mathematical calculation and ease of empirical estimation. We observe that the number of squares with side length δ required to cover a square with area A is $\frac{A}{\delta^2}$, the number of cubes with side length δ required to cover a cube with volume V is $\frac{V}{\delta^3}$, and the number of line segments of length δ required to cover a line of length L is $\frac{L}{\delta}$. The side length δ , is the dimension of the object that we are attempting to cover.

Let N be the number of boxes with a side length of δ that we require to cover an item. According to the previous discussion, the size of the box determines how many boxes are required to cover the object.

$$N_{\delta} \sim \frac{c}{\delta^s}$$

When $\delta \rightarrow 0$. Thus, for the constant C we have

$$\lim_{\delta\to 0}\frac{N_{\delta}}{\delta^{-s}}=C.$$

Taking the logarithm of both sides gives:

$$\lim_{\delta \to 0} (\log N_{\delta} + s \log \delta) = \log C.$$

After calculating s, we obtain the dimension's expression as

$$s = \lim_{\delta \to 0} \frac{\log N_{\delta} - \log C}{-\log \delta} = -\lim_{\delta \to 0} \frac{\log N_{\delta}}{\log \delta}.$$

CHAPTER 2: FRACTAL GEOMETRY

Benoit Mandelbrot first used the term "fractal" in 1975. It comes from the Latin word "Fractus," which means to break.

Structures layered within structures make up fractal objects. Every smaller structure is a scaled-down, if not exactly the same, replica of the larger shape (Peterson, 1988, pp.114–115). Stated differently, a portion of an object represents a reduced size representation of the full object. Classical, yet basic, examples of self-similar objects include the von Koch curve and the Sierpiński gasket.

2.1 GEOMETRY OF FRACTAL

- Self-similar geometrical objects make up the majority of fractals.
- Fractals often include several components that have the same overall appearance.
- You can replicate the fractal on its own multiple times.
- Some examples are bricks, carpets, leaves, clouds, forests, and galaxies.
- Although they appear complex at first glance, they can actually be explained by a straightforward algorithm.
- They can be produced through partial or recurrent self-copying.

Consequently, there is a great deal of redundancy.

2.2 TRANSFORMATION OF FRACTALS

Imagine a unique kind of photocopying machine that makes three copies of the image after reducing it by half.



Transformation

• It appears that every copy is convergent toward the same end image.

• The resulting image is referred to as the copy machine's attractor.

• Any beginning image will be reduced to a point when we repeatedly run the machine since the copying machine reduces the input image.

• Therefore, the final attractor is unaffected by the original image that is placed on the copying machine.

• The final image's appearance is actually solely determined by the copy's orientation and position.

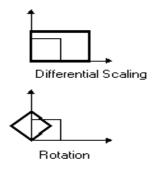
• Various transformations result in various attractors.

• It is necessary for the transformations to be contractive.

• Affine transformations are sufficiently rich and produce an intriguing collection of Attractors in practice.

 $\mathbf{t}_{\mathbf{i}} \begin{array}{c} \mathbf{x} \\ \mathbf{y} = \begin{bmatrix} a_i & b_i \\ c_i & d_i \end{bmatrix} \begin{array}{c} \mathbf{x} \\ \mathbf{y} + \begin{array}{c} e_i \\ f_i \end{array}$

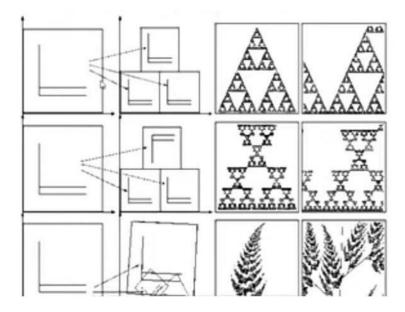
An input image can be scaled, distorted, stretched, and translated using any Affine transformation.







Translation



Example by Affine Transformation

• The six numbers a_i , b_i , c_i , d_i , e_i , and f_i define each Affine transformation t_i .

• Images can be stored as collections of transformations that result in a picture.

2.2.1 CONTRACTIVE AFFINE TRANSFORMATION

If, for any two points p1, p2, the distance d

$$d(f(p_1), f(p_2)) < s d(p_{1'}p_2), for some s < 1$$

where d (p₁, p₂) = $\sqrt{(x_1 - x_2)^2 + (y_1 - y_2)^2}$

then the transformation f is said to be contractive.

Let fixed point of contractive transformations t be represented by p_f. After that,

 $\lim_{n\to\infty} t^n(p) = p_f \text{ for any input point } p_t.$

• Examine the grayscale pictures.

 $\{(x_1, y_1, z_1)|z_1 = f(x_i, y_i) \text{ is the grey-level at position } (x_i, y_i) \}$

where 0i determines the transformation's brightness and $s_{i}\ control \ its \ contrast.$

• Contractive transformations possess the ability to route any given set of input points to a specific fixed-point attribute.

CHAPTER 3: FRACTALS IN NATURE

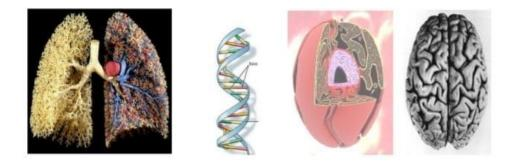
A fractal is a pattern that occurs at various scales according to the rules of nature. The biodiversity of a forest is created by trees, which are naturally occurring fractals-patterns that repeat smaller and smaller copies of themselves. From the base to the tips, every branch in a tree is an exact replica of the branch that came before it. The fractal structure of biological living forms found throughout the natural world is a prime example of the basic concept. The ideal natural examples of fractals are trees. Fractals can be found in all parts of the forest ecosystem, from seeds and pinecones to branches and leaves, and even in the self-similar replication of plants, trees, and ferns. Even something as basic as a leaf can contain fractals, such is the one below, where a macro view of the leaf reveals the veins forming a repeated, irregular pattern.



Fractal structure at different levels of forest

Fractals occur on an enormous variety of scales in nature. In nature, self-similarity is commonplace. Self-similarity can be observed in many different patterns found in nature, including fern leaves, snowflakes, our lungs, the route of a forest fire, and the temporal processes of music and social behaviours. For many of nature's patterns to work correctly, the self-similarity principle is required. A prime illustration is the human lung. From the minute branching of our blood arteries and neurons to the branching of trees, lightning bolts, and river networks, we repeatedly observe the same patterns. These patterns are all created by repeatedly performing a straightforward branching procedure, regardless of magnitude.

In the lungs and other tissues, fractal patterns are also seen at the cellular and subcellular levels. The alveolar surface, which includes individual cell membranes, can be thought of as fractal; as magnification is applied, more complexity and detail can be seen in these formations. The membranes of subcellular organelles, including the mitochondria, nucleus, and endoplasmic reticulum, can likewise be thought of in this way.



Some fractal patterns observed in biological sub-structures

Traditionally, biologists have used Euclidean representations of natural objects or series to model the natural world. They depicted animal habitats as basic spaces, cell membranes as curves or simple surfaces, fir trees as cones, and heartbeats as sine waves. Still, scientists have realized that fractal geometry provides a more accurate description of many natural objects. The general pattern of biological systems and processes is usually repeated in an ever-decreasing cascade across multiple levels of substructure. Researchers found that a chromosome's basic structure is like tree; each chromosome is made up of numerous "mini-chromosomes," and as a result, they may all be regarded as fractals.

Cortical neurons from humans: Our brains are made of branching neurons that form an extraordinarily dense network that processes everything we see, hear, and recall. The surface area of our lungs is a branching fractal. The resemblance to a tree is noticeable since both trees and lungs utilize their expansive surface areas for the exchange of CO_2 and oxygen. Another way to categorize fractals is based on how similar they are to themselves.

Some geometric objects, referred to as fractals, have the quality of self-similarity, in which the object's enlarged components resemble the whole. Put more simply, an object that is selfsimilar seems similar at various scales. Fractals have three different kinds of self-similarity:

• Exact self-similarity: The strongest kind of self-similarity which the fractal looks the same at various scales. Iterated function systems that define fractals frequently exhibit precise self-similarity.

• Quasi-self-similarity: A loose variant of self-similarity where the fractal seems nearly (but

not precisely) the same at various scales. Small, deformed, and degenerate copies of the complete fractal can be found in quasi-self-similar fractals. Recurrence relations define fractals, which are typically semi-self-similar but not precisely self-similar.


• **Statistical self-similarity:** The weakest kind of self-similarity when a fractal has numerical or statistical metrics that hold true across scales. The majority of possible explanations of "fractal" simply indicate a certain level of statistical self-similarity. (The fractal dimension is a numerical measure that remains constant across scales.) Although they are neither precisely nor quasi-self-similar, random fractals are statistically self-similar fractals.

3.1 EXAMPLES OF FRACTAL IN NATURE

3.1.1 RIVER DELTAS

Rivers that flow from their source to their mouth, downwards, don't always choose the easiest route.

While meandering rivers meander across a valley, straight and braided rivers in alluvial streams have very little sinuosity and flow straight downhill. Base Rivers usually flow in one of two patterns: either a fractal pattern, or a pattern dictated by faults, fractures, or more erodible strata in the base.



Fractal dimension of the river delta as branched structures

3.1.2 ANIMALS

Fractal geometry strategies are especially useful when dealing with complex, diverse, and detailed patterns. The mystery behind the appearance of spots and stripes on the skin of certain animals is an intriguing illustration of self-organization in nature. These patterns have definite survival benefit since they are frequently used as concealment. Given that individual leopard spots are not placed in uniform patterns, some degree of randomness must be present. However, leopard patterns may be distinguished from tigers' patterns, indicating the presence of a species-specific mechanism. Zebras and angelfish are striped, while leopards and ladybirds are spotted.



Occurrence of fractal patterns as spots and stripes on animals

3.1.3 MOUNTAINS AND RIVERS

Tectonic forces drive materials upward, and weathering breaks them down, resulting in mountains.

Fractals provide a good description of them, which is not surprising. Because of their complex curving routes and tributary networks (branches off branches off branches), rivers are also excellent examples of natural fractals.



Fractal patterns visible in mountains

An additional fractal construction found in nature is the spiral, which can be found in hurricanes, star formations, octopuses, and some kinds of mollusc shells. Its shell has chambers that are roughly duplicates of each other, scaled by a constant factor, and arranged in a spiral that is logarithmic. One way to think about a growth spiral is as a particular kind of self-similarity. The universal spiral may be created by combining expansion and rotation, which is how all fractals are created.



Fractals as spirals

The mathematical theory of fractals, which explains how objects or figures fill space, gave rise to fractal geometry. On various scales, every pattern found in nature is a reflection of the fractal pattern. Aside from these specific examples, every pattern in nature eventually tends to follow a fractal pattern when examined in detail. Fractal patterns occur on a vast variety of scales in the natural world.

CHAPTER 4: APPLICATION OF FRACTALS

Fractals are commonly seen in nature and natural events, highlighting their potential for design efficiency. Fraction shapes represent the intricate features and organic irregularities of natural formations such as clouds, cost lines, and terrain shapes.

Fractals have a wide range of applications in research. Self-similarity is a universal phenomenon. These models may simulate various phenomena such as plants, blood arteries, nerves, explosions, clouds, mountains, and turbulence. Fractal geometry provides a more accurate representation of natural objects than conventional geometrical models.

Engineers are creating fractals to resolve partial engineering challenges. Fractals have applications in computer graphics and music composition.

Numerous scientific fields have been impacted by fractal geometry. such as biological science, astronomy, and has emerged as one of the key computer graphics techniques. Fractal geometries are being used by architects to design more striking structures. Fractal geometries are used by digital artists to produce captivating artwork that attracts viewers at different scales. The goal of game designers is to always create organic, natural environments. which don't appear to be artificially made. In these kinds of settings, fractal geometry can be used to incorporate random features that improve user experience.

Additionally, fractals are employed to produce organic designs that obstruct artificial repetitious motifs and provide great concealment. Seismologists have utilized fractals to better understand earthquake occurrences and the physical makeup of the earth. as well as how earthquakes are distributed. Fractal theory has even been used by financial theorists to predict and comprehend stock market trends.

4.1 FRACTALS IN COMPUTER GRAPHICS

Computer science is the field in which fractals are most frequently used in daily life. Fractal algorithms are a common tool used by image compression systems to reduce the size of computer graphics files by more than 25%.

Computer graphic artists construct complex models and text-titled landscapes using a variety of fractal shapes.

Realistic "Fractal forgesies" can be created for natural scenes like lunar landscapes, mountain ranges, and beaches. They can be seen as special effects in Hollywood films and television advertising. The "genesis effect" in the film "Star Trek II" The artwork "The Worth of Khan" was produced using fractals to represent the terrain of the moon. To outline the dreaded "death star". However, fractal signals can be employed to simulate natural aims. This allows for more precise mathematical definition of our environment than ever before.

4.2 FRACTALS IN BIOLOGICAL SCIENCE

Biological scientists commonly utilize Euclidean representations to model natural objects or sequences. They represented heartbeats as sine waves. Scientists discovered that fractal geometry can better reflect numerous natural phenomena, including conifer trees, animals, and cell membranes. Biological systems and processes include numerous layers of substructure, which follow a recurring pattern that reduces throughout time.

Scientists discovered that the underlying structure of a chromosome is tree-like, with many "mini chromosomes" that can be considered as a fractal of a human chromosome. This implies that everything in the world is fractal.

- \succ A fluffy cumulus cloud
- ➤ Tiny oxygen molecules or DNA molecules
- \succ The stock market
- \succ The tracheal tubes branching
- \succ Tree leaves
- \succ The veins in hands
- ➤ Water spinning and twisting out of a tap

These are all fractals, ranging from individuals from prehistoric societies to the Star Trek II marking, which represents the value of Khan scientists. Fractals have fascinated mathematicians and artists alike, and they have been used in their works.

4.3 FRACTALS IN FILM INDUSTRY

The visual effect of fractals is one of its more commonplace applications. Fractals are incredibly beautiful to look at and have the ability to manipulate the mind in addition to their amazing aesthetic value. In the film industry, fractals have been employed for commercial purposes. To create fantastical landscapes, fractal pictures are utilized in place of expensive, complex sets.

4.4 FRACTALS IN ASTROPHYSICS

It is unknown how many stars there are in our heavens, but have you ever wondered how they formed and eventually found their place in the universe? Astrophysicists argue that the fractal structure of interstellar gas holds the solution to this issue. Similar to smoke trails and billow clouds in the sky and clouds in space, distributions are hierarchical. presenting them with a cyclical but irregular pattern that, in the absence of fractal geometry, could not be explained.

4.5 FRACTALS IN IMAGE COMPRESSION

The most common application of fractal geometry and fractals in image compression is also one of the more contentious concepts. The fundamental idea behind fractal image compression is to represent an image as an infinitely rated system of functions. This allows the image to be presented rapidly, at any magnification, and with fractal complexity at any level of detail. Deriving the set of functions that describe a picture is the main issue with its concepts.

4.6 FRACTALS IN FLUID MECHANICS


The study of flow turbulence is highly suited to the study of fractals. Because they are chaotic, turbulent fluxes are exceedingly challenging to accurately model. Engineers and physicists can comprehend complex flows more easily when they have a fractal representation of them. Flames can also be replicated. Fractals are a good way to visualize porous media because of their intricate geometry. Petroleum science really makes use of this.

4.7 FRACTALS IN MEDICINE

Fractals are a useful tool for studying biosensor interactions. Fractals provide a distinct viewpoint for comprehending the complex structures and patterns found in biological systems, which advances therapeutic uses and medical research such as medical imaging, drug delivery systems, cardiology, neuroscience, tissue engineering.

4.9 FRACTAL ANTENNA

An antenna that uses a fractal, self-similar design to extend the perimeter (on the inside or outside of the building) or lengthen the material's ability to receive or transmit electromagnetic radiation within a given total surface area or volume is known as a fractal antenna. Cohen makes use of the fractal antenna concept. Also, it is theoretically demonstrated that fractal design is the only design that can theoretically receive numerous signals.



CONCLUSION

We've already covered the definition of fractals and shown how to make a fractal image using well-known fractals. Fractals much few are more than that. though. а Fractal geometry has shown to be an effective tool for many scientists to solve significant applied science challenges and reveal secrets from a wide range of systems. Physical fractal lengthy and expanding list of known systems are a examples. Although they may not be flawless, fractals have helped us describe and categorize "random" or biological objects with more accuracy. Perhaps they are simply more like our natural world than it is. There are scientists who argue that there is genuine randomness and that it can never be fully captured by a mathematical formula. It is currently impossible to determine who is correct and incorrect. Fractals might never symbolize more to a lot of people than just lovely images.

Certainly, a lot of math students are unfamiliar with fractals. Students should learn fractal geometry precisely because it is a relatively new field of study and because the concepts are unusual. An introduction to a field of mathematical research can be helpful to them. They could peruse current magazines to learn about new findings in the discipline. They were able to observe scientific applications in popular culture. Instead of studying a system that has been stagnant for centuries, they might view mathematics as the study of a dynamic system.

We think that teaching students a variety of mathematical concepts would be beneficial. One that might inspire a feeling of mathematical discovery in students. One that could demonstrate to students that they can use modern technology to conduct some mathematical exploration. It is widely believed that learning new mathematical fields is beneficial for the majority of high school math students. All of these goals are satisfied by an introduction to fractal geometry.

REFERENCE

- Mandelbrot, Benoit B., and Benoit B. Mandelbrot. *The fractal geometry of nature*. Vol. 1. New York: WH freeman, 1982.
- 2. Barnsley, Michael F. Fractals everywhere. Academic press, 2014.
- 3. Feder, Jens. Fractals. Springer Science & Business Media, 2013.
- Falconer, Kenneth. Fractal geometry: mathematical foundations and applications. John Wiley & Sons, 2004.
- Bélair, Jacques, and Serge Dubuc, eds. *Fractal geometry and analysis*. Vol. 346. Springer Science & Business Media, 2013.
- 6. Blackledge, Jonathan M., A. K. Evans, and Martin J. Turner. *Fractal Geometry: Mathematical Methods, Algorithms, Applications*. Elsevier, 2002'
- Falconer, Kenneth J., and K. J. Falconer. *Techniques in fractal geometry*. Vol. 3. Chichester: Wiley, 1997.
- 8. Edgar, Gerald A. Classics on fractals. CRC Press, 2019.